

Project	
Туре	
Contact	



OMNI T OCCUPANCY SENSOR

Light Sources								
0" 0 lm / per light source								
Performance Options					ЗW			
Source Lumens				lm				
Delivered Lumens					0 lm			
Lumens / Watt					0 lm			
Current				mA				
CRI/CCT Multiplier	2700°K	3000°K	3500°K		4000°K			
80 CRI	0.93	1.00	1.00		1.07			
95 CRI	0.69	0.75	0.81		0.87			

Optional Emergency Backup Battery can be found on Products/Accessories

Generated on 05-20-2024

1





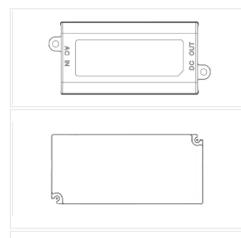
Specifications

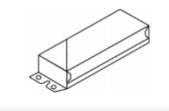
This specification Grade LED downlight offers a wide selection of LED modules options to address design requirements in the spaces it illuminates. Many additional custom options are available; please contact manufacturer for details.

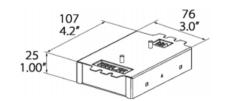
 LED source Tool-free field-replaced LED module. Propriet high performance aluminum die cast heatsing for maximum LED life. Source Computer-optimized reflector design. High reflected finish aluminum. Tool-free field-interchangeable reflectors and lens. 0-20°(O version), 0-40°(J version) vertical and 360° horizontal adjustment. Body Die-cast aluminum frame and body. 		Label ETL listed for US Canada. CE labeled. CCC label available on request. Warranty 5 years limited warranty. Wet location(if option is available ont and selected on page 1) Sealed lens and integral silicon gasket behind the trim.
Tool-free field-replaced LED module. Propriet high performance aluminum die cast heatsink for maximum LED life. Source Computer-optimized reflector design. High reflected finish aluminum. Tool-free field- interchangeable reflectors and lens. 0-20°(O version), 0-40°(J version) vertical and 360° horizontal adjustment. Body	Die-cast aluminum CNC machine finished Minimal thickness. White can be field painted to match adjacent finishes. Fixture retention Two torsion springs hold the fixture tight to the ceiling accommodating ceiling thickness from 1/16" to 1". Special springs for thicker ceiling available on request. Life Rated for 50,000 hours at 70% lumen	ETL listed for US Canada. CE labeled. CCC labe available on request. Warranty 5 years limited warranty. Wet location (if option is available ont and selected on page 1) Sealed lens and integral silicon gasket behind

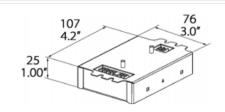
Dimming compatibility

Zaniboni fixture are compatible with all major dimming protocol in the industry. Please refer to <u>zanibonilighting.com</u> for general compatibility and wiring diagrams. Zaniboni recommends testing your unique dimming configuration as the exact full configuration (Dimmer, drivers, fixture quantities, voltage) may affect dimming performance.









N: Non-Dimmable

110-277V, 50/60Hz.

Economic solution for ON-OFF applications not requiring dimming.

E: ELV Dimmable

110-277V, 50/60Hz.

For ELV(Electronic Low Voltage) dimmers. Best for new construction application. Dims down to less than 10% light output(most cases). Consult dimming manufacturer for installation instructions. Must meet dimmer Minimum load Requirements.

Z: 0-10V Dimmable

110-277, 50/60Hz.

Prevalent solution on commercial projects. Integrates into a variety of building management and day lighting controls. Dims down to less than 1% light output(most cases). Must meet dimmer Minimum Load Requirements. Consult dimming manufacturer for installation instructions.

L: Lutron Hi-Lume A LDE

120-277V, 50/60Hz.

For LUTRON EcoSystem drivers only. Continuous dimming to 1% Consult dimming manufacturer for installation instructions. Requires access from above on all fixtures with a cutout below 81mm.

T: Lutron Hi-Lume A LTE

120V, 50/60Hz.

For 2-wire Forward Phase Controls. Continuous dimming to 1% Consult dimming manufacturer for installation instructions. Requires access from above on all fixtures with a cutout below 81mm.

N&E: Non-Dimmable & ELV Drivers

N&E: Non-Dimmable, ELV Drivers & 0-10V Dimmable

Measurements	LWH in mm	LWH in inches	Measurements	LWH in mm	LWH in inches	
7W - 9W - 13W	85.5 - 38 - 27.7	3.36" - 1.49" - 1.09"	7W - 9W - 13W	85.3 - 38 - 27.7	3.36" - 1.49" - 1.09"	
18W - 26W	89 - 41 - 31.5	3.5" - 1.62" - 1.24"	18W - 26W	89 - 41 - 31.5	3.5" - 1.62" - 1.24"	
36W - 50W	89 - 41 - 31.5	3.5" - 1.62" - 1.24"	36W - 50W	138 - 47 - 32	5.43" - 1.85" - 1.25"	

Zaniboni lighting - Ph +1(727)213-0410 - Fx +1(727)683 - 9720 - zanibonilighting.com - 101 N Garden Ave Suite 230, Clearwater - FL 33755 The manufacture reserves the right to change or modify the design, dimensions, and photometric information at any time without notice. The manufacture accepts no liability for consequential damage which is occasioned to the user based on the data provided.